Accuride

## **MODEL 340**

Lock-Out Slide 110 lb. [50 kg.] Capacity\* Even Lengths 16"–22" [406 mm–559 mm] **APPLICATIONS:** In-counter butcher blocks and cutting boards, work surfaces, and computer or printer shelves.

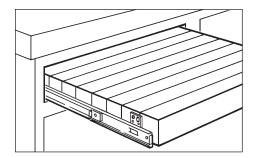
# <u>340</u> QUICK REFERENCE

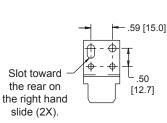
Total Necessary Side Space: .87" x 2 Length: 16"–22" Overall Slide Dimensions: .87" x 2.18" Minimum Drawer Height: 2.18" Load Rating: 110 lbs.

**Rear Lift-Out Bracket** 

Part Number 4010-0148-CL

(Left Hand, Zinc Finish) Part Number 4010-0149-CR

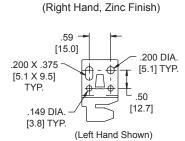




Front Lift-Out Bracket

Part Number 4010-0147-CE

(Unhanded, Zinc Finish)



.218 X .406 .60 [15.2] [5.5 X 10.3] REF. .171 X .234 .171 [4.3] DIA. [4.3 X 5.9] .203 DIA. TYP. [5.2] (2X) Access Ţ 2.18 [55.4] 1.38 [35.1] (₿ 4 Ð .38 [9.5] -.38 [9.5] .25 [6.4] 4 38 .75 2.25 [111.3] [19.0] .62 [15.7] -Δ [57.1] D .40 -87 В [10.2] [22.1] С **INCHES** Slide Length Slide Travel [mm]

Finish	Bright electro-zinc (C) or black zinc (CB) plating available			
Length	16", 18", 20", and 22" [406.4 mm, 457.2 mm, 508.0 mm, 558.8 mm]			
Height	Slide: 1.38" [35.1 mm] Slide with bracket: 2.18" [55.4 mm]			
Travel	Slide length less 0.12" [3.1 mm]			
Load	110 lbs.* [50 kg.]			
Side Space	.87" [22.1 mm]			
Mounting	Bracket and Pocket			
Disconnect	Bracket and Pocket			
Also	Handed slide, lock-out in the extended position. Easily disconnects for removal and/or cleaning of work surface			

Part Number	Slide Length	Slide Travel	А	В	С	D
340-249	16.00 [406.4]	15.88 [403.4]		9.88 [251.0]	14.75 [374.7]	10.50 [266.7]
340-248	18.00	17.88	8.38	11.88	16.75	12.50
	[457.2]	[454.2]	[212.9]	[301.8]	[425.5]	[317.5]
340-247	20.00	19.88	9.38	13.88	18.75	14.50
	[508.0]	[505.0]	[238.3]	[352.6]	[476.3]	[368.3]
340-176	22.00	21.88	10.38	15.88	20.75	16.50
	[558.8]	[555.8]	[263.7]	[403.4]	[527.1]	[419.1]

\* Load rating based on an 18" slide in an 18" wide drawer cycled 50,000 times.

#### Installation Instructions

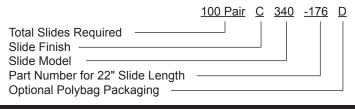
- 1. Refer to Figure 1 for cabinet hole locations. Install cabinet members using #8 screws as shown. Members with pockets are shelf members. Be sure slides are parallel.
- 2. Refer to Figure 2 (and chart below) for front and rear mounting bracket hole locations. Install screw through vertical slots.

Part Number	Slide Length	E (Right Hand)	F (Left Hand)
340-249	16.00 [406.4]	13.00 [330.2]	12.40 [315.0]
340-248	18.00 [457.2]	15.00 [381.0]	14.40 [365.8]
340-247	20.00 [508.0]	17.00 [431.8]	16.40 [416.6]
340-176	22.00 [558.8]	19.00 [482.6]	18.40 [467.4]

- Extend the slides fully forward. Slides should lock. Install shelf by lowering the rear brackets through the rear slide pockets. See Figure 3. Lower shelf until front brackets snap into slide lanced out pockets.
- Close shelf fully to locate horizontal position of slide in cabinet. Open shelf to install remaining screws. Secure brackets after adjusting the shelf vertically.
- **NOTE:** To remove the shelf, open fully to locked position. Lift shelf up and outward.

### **Ordering Procedure**

Complete your slide order for Accuride Model 340 by specifying the following:



### Packaging

**Distributor (D) Pack:** All lengths are packaged 5 pair per box. Polybag includes 2 slides, 2 front unhanded lift-out brackets, 1 left hand and 1 right hand lift-out bracket, and mounting screws.

**Bulk Pack:** All lengths are packaged 20 each per box. Slides are packed with left hand in one box and right hand in one box. Slides and lift-out brackets ordered and packaged separately.

### **Optional Brackets**

Two front unhanded lift-out brackets, one left hand lift-out bracket, and one right hand lift-out bracket are required per pair of slides ordered. For bulk orders, specify as follows:

 200 each
 4010-0147-CE (Unhanded)

 100 each
 4010-0148-CL (Left Hand)

 100 each
 4010-0149-CR (Right Hand)

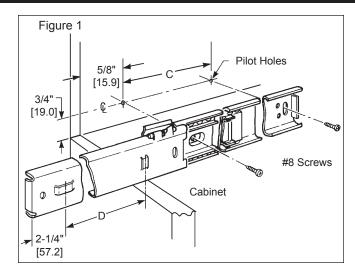
Total brackets required \_\_\_\_\_ (For 100 pair slide order) Bracket part numbers \_\_\_\_\_

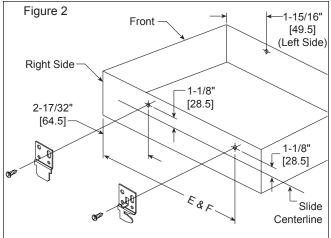
For zinc finish order CE (unhanded), CL (left hand), CR (right hand) For black finish order BE (unhanded), BL (left hand), BR (right hand)

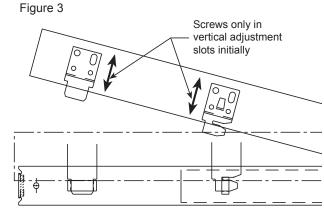
#### **Specifications**

Slide members: Cold rolled steel Ball retainers: Cold rolled steel Ball bearings: Carburized steel

**NOTE:** Specifications, materials, prices, terms, and delivery are subject to change without notice.







NOTE: Secure all screws upon final adjustment

lccuride

#### ACCURIDE INTERNATIONAL INC.

12311 Shoemaker Avenue Santa Fe Springs, CA 90670 TEL (562) 903-0200 FAX (562) 903-0208 www.accuride.com Manufacturing, Engineering, and Sales United States • Germany • Japan • Mexico • United Kingdom • China

Copyright © 2007 Accuride International Inc. 3700-9300(9301)-MK027-R6-0907